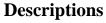


Technical Data Sheet Silicon Planar PIN Photodiode

PD70-01C/TR10

Features

- Daylight filter
- High sensitivity
- Low capacitance
- Short switching time
- Wide temperature range
- Small package
- Pb free
- The product itself will remain within RoHS compliant version.




• The PD70-01C/TR10 is high sensitivity, fast switching times, low capacitance, compact size, and lack of measurable degradation make it suitable for diverse applications, such as TV and appliance remote control, IR sound transmission, video recorders, and measurement and control.

Applications

- High speed photo detector
- Copier
- Elevator

Device Selection Guide

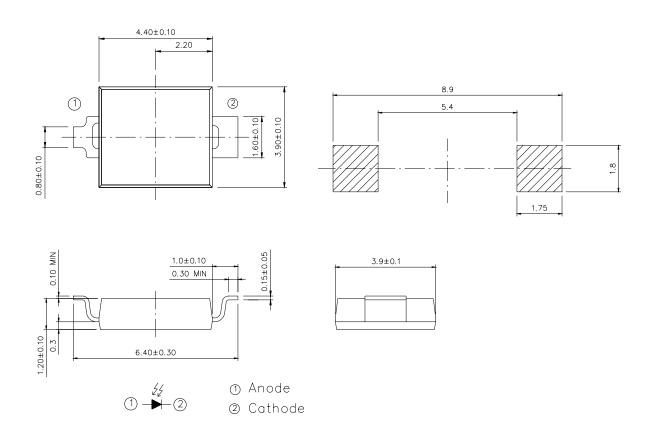
LED Part No.	Chip	Lens Color	
LED Fart No.	Material	Lens Color	
PD	Silicon	Water clear	



Everlight Electronics Co., Ltd. Rev 1 http:\\www.everlight.com Page: 1 of 10 Device No: DTD-700-179 Prepared date: 08-26-2005 Prepared by: JAINE TSAI



Package Dimensions



Notes: 1.All dimensions are in millimeters

2.Tolerances unless dimensions ±0.1mm

Absolute Maximum Ratings (Ta=25°C)

Parameter	Symbol	Rating	Units
Reverse Voltage	V_R	32	V
Operating Temperature	T_{opr}	-25 ~ +85	$^{\circ}\!\mathbb{C}$
Storage Temperature	T_{stg}	-40 ~ +85	$^{\circ}\! \mathbb{C}$
Soldering Temperature	T_{sol}	260	$^{\circ}\!\mathbb{C}$
Power Dissipation at(or below)	P _c	150	mW
25°C Free Air Temperature			

Notes: *1:Soldering time ≤ 5 seconds.

Everlight Electronics Co., Ltd. http:\\www.everlight.com Rev 1 Page: 2 of 10 Device No: DTD-700-179 Prepared date: 08-26-2005 Prepared by: JAINE TSAI



Electro-Optical Characteristics (Ta=25°C)

Parameter	Symbol	Condition	Min	Тур	Max	Unit
Rang Of Spectral Bandwidth	λ 0.5		400		1100	nm
Wavelength Of Peak Sensitivity	λp			940		nm
Open-Circuit Voltage	V _{OC}	Ee=5mW/cm ² λ p=940nm		0.35		V
Short- Circuit Current	${ m I}_{ m SC}$	$Ee=1 \text{mW/cm}^2$ $\lambda \text{ p=940nm}$		35		μ A
Reverse Light Current	$I_{\rm L}$	$Ee=1 \text{mW/cm}^2$ $\lambda \text{ p=870nm}$ $V_R=5 \text{V}$	17	25		μΑ
Reverse Dark Current	I_D	Ee=0mW/cm ² V _R =10V		5	30	nA
Reverse Breakdown Voltage	B_{VR}	$Ee=0mW/cm^2$ $I_R=100 \mu A$	32	170		V
Total Capacitance	Ct	$Ee=0mW/cm^2$ $V_R=3V$ $f=1MHz$		25		pF
Rise/Fall Time	t_r/t_f	$V_R=10V$ $R_L=1K\Omega$		50/50		nS

Everlight Electronics Co., Ltd. http:\\www.everlight.com Rev 1 Page: 3 of 10

Device No: DTD-700-179 Prepared date: 08-26-2005 Prepared by: JAINE TSAI



Typical Electro-Optical Characteristics Curves

Fig.1 Power Dissipation vs.

Ambient Temperature

200

1.0

Ta=25°C

0.8

0.8

Vivial Sensitivity of the Sheetral Sensitivity of the She

75 85 100

Fig.3 Dark Current vs. Ambient Temperature

-25

0

25

50

Ambient Temperature Ta (° C)

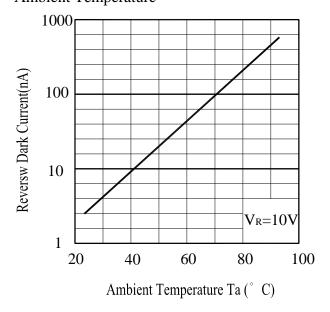


Fig. 4 Reverse Light Current vs. Ee

500 700

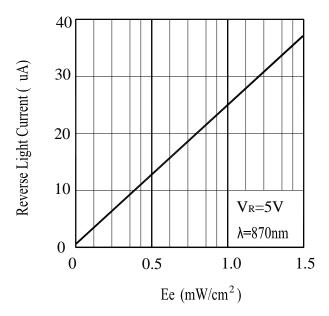
Wavelength λ (nm)

900

1100 1300

100 300

Fig.2 Spectral Sensitivity



Everlight Electronics Co., Ltd. http:\\www.everlight.com Rev 1 Page: 4 of 10 Device No: DTD-700-179 Prepared date: 08-26-2005 Prepared by: JAINE TSAI



Typical Electro-Optical Characteristics Curves

Fig.5 Terminal Capacitance vs.

Reverse Voltage

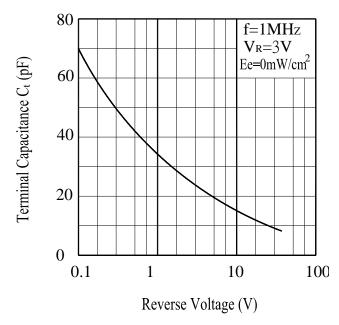
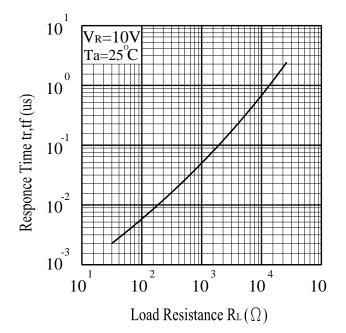


Fig.6 Response Time vs.





Everlight Electronics Co., Ltd. Device No: DTD-700-179

http:\\www.everlight.com Prepared date: 08-26-2005

Rev 1 Prepared by: JAINE TSAI

Page: 5 of 10



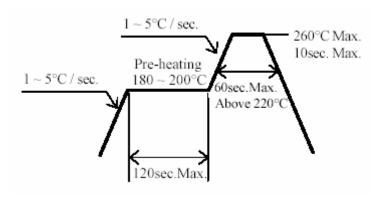
Precautions For Use

1. Over-current-proof

Customer must apply resistors for protection, otherwise slight voltage shift will cause big current change (Burn out will happen).

- 2. Storage
 - 2.1 Do not open moisture proof bag before the products are ready to use.
- 2.2 Before opening the package, the LEDs should be kept at 30°C or less and 90%RH or less.
- 2.3 The LEDs should be used within a year.
- 2.4 After opening the package, the LEDs should be kept at 30° C or less and 70%RH or less.
- 2.5 The LEDs should be used within 168 hours (7 days) after opening the package.
- 2.6 If the moisture absorbent material (silica gel) has faded away or the LEDs have exceeded the storage time, baking treatment should be performed using the following conditions.

 Baking treatment: 60±5°C for 24 hours.
- 3. Soldering Condition
- 3.1 Pb-free solder temperature profile



- 3.2 Reflow soldering should not be done more than two times.
- 3.3 When soldering, do not put stress on the LEDs during heating.
- 3.4 After soldering, do not warp the circuit board.

Everlight Electronics Co., Ltd. http:\\www.everlight.com Rev 1 Page: 6 of 10 Device No: DTD-700-179 Prepared date: 08-26-2005 Prepared by: JAINE TSAI

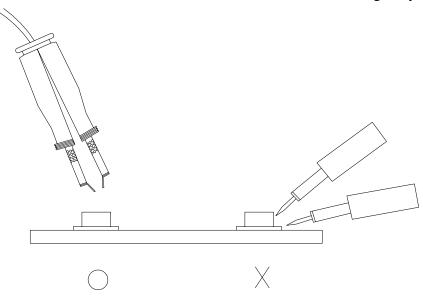


4. Soldering Iron

Each terminal is to go to the tip of soldering iron temperature less than 280° C for 3 seconds within once in less than the soldering iron capacity 25W. Leave two seconds and more intervals, and do soldering of each terminal. Be careful because the damage of the product is often started at the time of the hand solder.

5.Repairing

Repair should not be done after the LEDs have been soldered. When repairing is unavoidable, a double-head soldering iron should be used (as below figure). It should be confirmed beforehand whether the characteristics of the LEDs will or will not be damaged by repairing.



Everlight Electronics Co., Ltd. http:\\www.everlight.com Rev 1 Page: 7 of 10

Device No: DTD-700-179 Prepared date: 08-26-2005 Prepared by: JAINE TSAI



Reliability Test Item And Condition

The reliability of products shall be satisfied with items listed below.

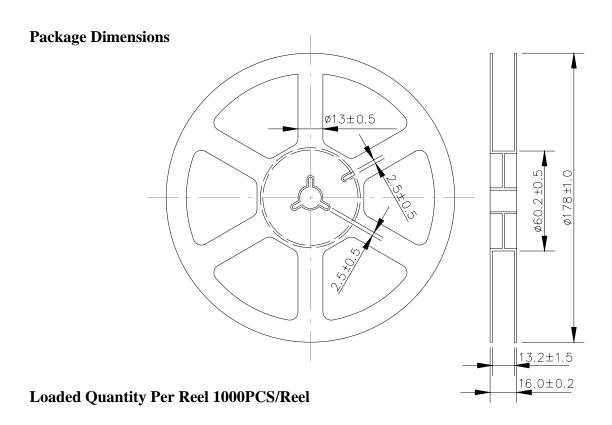
Confidence level: 90%

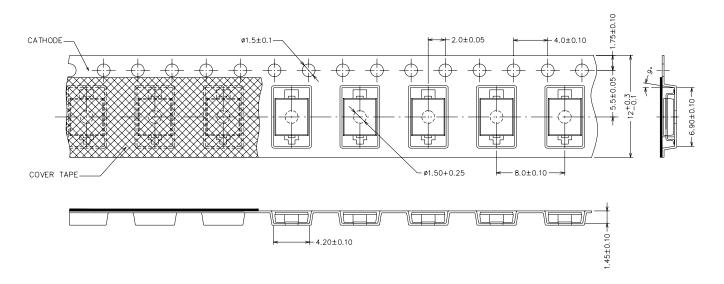
LTPD: 10%

NO.	Item	Test Conditions	Test Hours/	Sample	Failure	Ac/Re
			Cycles	Sizes	Judgement Criteria	
1	REFLOW	TEMP. : 260°C±5°C	6Mins	22pcs		0/1
		5secs				
2	Temperature Cycle	H : 100°C	50Cycles	22pcs	$I_L \leq L \times 0.8$	0/1
		5mins				
		L:-40°C 15mins			L: Lower	
3	Thermal Shock	H :+100°C	50Cycles	22pcs	Specification	0/1
		↓ 10secs			Limit	
		L:-10°C 5mins				
4	High Temperature	TEMP. ∶ +100°C	1000hrs	22pcs		0/1
	Storage					
5	Low Temperature	TEMP. : -40°C	1000hrs	22pcs		0/1
	Storage					
6	DC Operating Life	$V_R=5V$	1000hrs	22pcs		0/1
7	High Temperature/	85°C / 85% R.H	1000hrs	22pcs		0/1
	High Humidity					

Everlight Electronics Co., Ltd. http:\\www.everlight.com Rev 1 Page: 8 of 10 Device No: DTD-700-179 Prepared date: 08-26-2005 Prepared by: JAINE TSAI







Unit:mm

Everlight Electronics Co., Ltd.
Device No: DTD-700-179

http:\\www.everlight.com

Rev 1

Page: 9 of 10

Prepared date: 08-26-2005

Prepared by: JAINE TSAI



Packing Quantity Specification

- 1.1000Pcs/1Volume, 1Volume/1Bag
- 2.10Boxes/1Carton

Label Form Specification



CPN: Customer's Production Number

P/N: Production Number

QTY: Packing Quantity

CAT: Ranks

HUE: Peak Wavelength

REF: Reference

LOT No: Lot Number

MADE IN TAIWAN: Production Place

Notes

- 1. Above specification may be changed without notice. EVERLIGHT will reserve authority on material change for above specification.
- 2. When using this product, please observe the absolute maximum ratings and the instructions for using outlined in these specification sheets. EVERLIGHT assumes no responsibility for any damage resulting from use of the product which does not comply with the absolute maximum ratings and the instructions included in these specification sheets.
- 3. These specification sheets include materials protected under copyright of EVERLIGHT corporation. Please don't reproduce or cause anyone to reproduce them without EVERLIGHT's consent.

EVERLIGHT ELECTRONICS CO., LTD.

Office: No 25, Lane 76, Sec 3, Chung Yang Rd,

Tucheng, Taipei 236, Taiwan, R.O.C

Tel: 886-2-2267-2000, 2267-9936

Fax: 886-2267-6244, 2267-6189, 2267-6306

http:\\www.everlight.com

Rev 1 Everlight Electronics Co., Ltd. http:\\www.everlight.com Page: 10 of 10 Device No: DTD-700-179 Prepared date: 08-26-2005 Prepared by: JAINE TSAI